Tishk International University Faculty of Nursing

History Taking /physical examination lab
Lecturer :Sahar Ismail
Phd in Maternity Nursing
2024-2025

Obstetric history

- General information History of current pregnancy
- Past Obstetric history
- •Gynecological history Enquiry about other systems:
- Past medical and surgical history
- Psychiatric history
- Family history
- Social history
- Drug history Allergies
- Summary

General information

- > Name
- > Age
- ☐ Marital status
- ➤ Occupation
- Presenting complaint(present illness)
- ☐ Chief complains

History of current pregnancy

- Gravidity: The total numbers of pregnancies regardless of how they ended.
- ➤ Parity: number of live births at any gestation or stillbirths after 24 weeks of gestation
- ➤ Gestation (GA)
- > LMP (last menstrual peroid)
- > EDD "Expected date of delivery" (Naegele's rule) // Add 7 days to the first day of LMP, subtract 3 months 0r (add 9month), one year //Example

LMP 27 /8/2014

EDD: 3/6/2015

- ☐ Have there been any other problems in this pregnancy?
- Has there been any bleeding, contractions or loss of fluid vaginally?

Past Obstetric history:

> List the previous pregnancies and their outcomes in order.

Gynecological history:

- > Periods: regularity ,irregular.
- Contraceptive history ,methods.
- > Previous infections and their treatment
- > When was the last cervical smear? Was it normal? Have there ever been any that were abnormal? If yes, what treatment has been undertaken?
- > Previous gynecological surgery (hestrectomy, ovarian cyst)

Past medical and surgical history:

- > Relavant medical problems
- ➤ Any previuos operations; type of anesthetic used, any complications.

Psychiatric history:

- > Post partum blues or depression
- Depression unrelated to pregnancy
- ➤ Major psychiatric illness.

Family history:

➤ Diabetes ,hypertension, thromboembolic disease , genetic problems, psychiatric problems ...

Social history:

> Smoking, illegal drug used(abuse)

Drug history / Allergies

2- Obestetrics physical examination

- ☐ General examination
- Abdominal examination
- Lower limb examination
- Pelvic examination

General exam

- > Weight
- > Height
- ➤ BMI (weight (kg) /Height (m2)
- Vital signs (blood pressure, pulse, respiratory rate, temperature)
- > Breast examination (self examination in detecting breast masses.)

Abdominal examination

- > Inspection
- Assess shape of the uterus
- Note any asymmetry
- Look for fetal movement
- Look for surgical scars
- cutaneous signs of pregnancy

linea nigra, striae gravidarum, striae albicans, umbilicus flat or

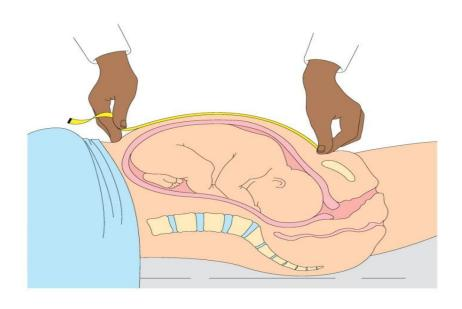
everted

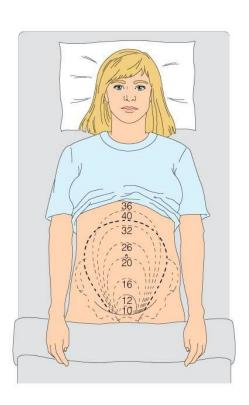


Palpation

Uterine size →symphysis fundal height in cm = GA in wks

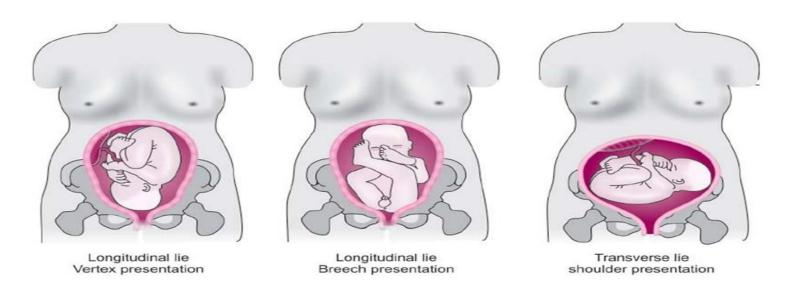
at 12-14 wks \rightarrow just palpable 20-22 wks \rightarrow at the umbilicus





Fetal lie, presentation and engagement

- □ Lie of the fetus →longitudinal axis of the uterus to the longitudinal axis of the fetus(e.g longitudinal, transverse, oblique).
- □ Presentation →the part of the fetus that overlays the pelvic brim (e.g, vertex, breech, shoulder)
- ☐ Engagement : occurred when the widest part of the presenting part has passed successfully through the pelvic inlet.



> Ascultation

Listening for the fetal heart beat.





Lower limbs examination

- ☐ Swelling (edema)
- > Varicosities

Pelvic examination

A digital examination may be performed:

➤ when an assessment of the cervix is required. This can provide information about the consistency and effacement of the cervix that is not obtainable from a speculum examination (Modified Bishop score).

Score	Cervical Dilation	Cervical Effacement	Station of Baby	Cervical Posi- tion	Cervical Consistency
0	closed	0-30%	-3	posterior	firm
1	1-2cm	40-50%	-2	mid-line	moderately firm
2	3-4cm	60-70%	-1,0	anterior	soft (ripe)
3	5+ cm	80+%	+1, +2		

Add 1 point to overall score for pre-eclampsia and for each prior vaginal delivery.

Subtract 1 point off overall score do postdate pregnancy, no prior births, premature or prolonged rupture of membranes (water breaking).

A score of 5 or less is said to be "unfavorable." Unfavorable scoring shows mother is a candidate for cervical ripening prior to induction. A score of 6 or higher would indicate that the cervix is ripe and induction would have a higher probability of being successful. A score of 9 or higher indicates a very high probability of induction being successful.

The contraindication to digital examination or pelvic examination

- Known placenta previa or vaginal bleeding when the placental site is unknown and the presenting part unengaged
- Prelabor rupture of the membranes (increased risk of ascending infection).

Gynecology History

- 1- Pelvic pain > Site of pain, its nature and severity
- ➤ Any thing that aggravates or relieves the pain-specifically enquire about relationship to menstrual cycle and intercourse
 - > Does the pain radiate anywhere or is it associated with bowel or bladder function.

2- Vaginal discharge

Amount, colour, odour, presence of blood ➤ Relationship to menstrual cycle ➤ Any history of sexually transmitted disease or recent tests ➤ Any vaginal dryness

3- Menstrual history:

- ➤ Age of menarche ➤ Usual duration of each period and length of cycle ➤ First day of the last period
- > Pattern of the bleeding: regular or irregular and length of the cycle
- ➤ Amount of blood loss: more or less than usual, number of sanitary towels or tampons used, passage of clots or flooding > Any intermenstrual or postcoital bleeding > Any pain relating to the period, its severity and timing of onset > Any medication taken during the period

4- Previous treatment and surgery

- Date of the last cervical smear and any previous abnormalities
 - ➤ Sexual active, difficulties or pain during intercourse ➤ The type of contraception used and any problem with it ➤ Menopause:(Date of last period, any post menopausal bleeding, any menopausal symptoms)

Thank You